May 2019
CITY OF MERCED


Office of Economic Development 678 W. 18th Street, Merced CA, 95340

### Frank Quintero: 209.385.6826 (D)

209.564.0582 (M)

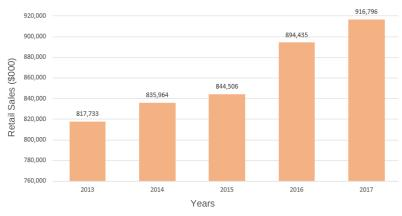
### Maria Mendoza:

209.385.6970 (D) 209.617.5982 (M)



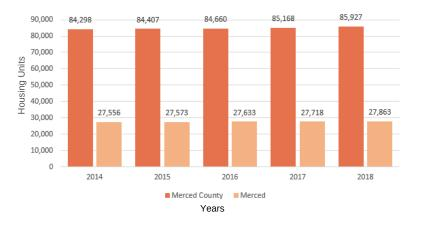
# **CITY OF MERCED**

### Retail Sales Total (\$000)

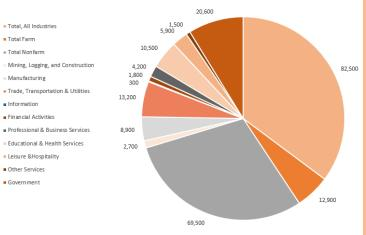


#### 12.8 13 12 Unemployment Percentage 11.4 11 10.6 10 9.3 9 8.3 7 2015 2014 2016 2017 2018 Years

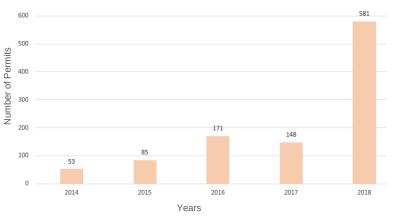
### **Total Housing Units**



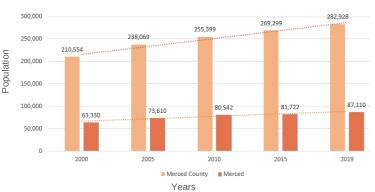
### Labor Force- April, 2019



### Issued Building Permits Per Year New Single Family Dwellings



### **Merced Population**



### Average Annual Unemployment Rate

## May 2019 CITY OF MERCED

Office of Economic Development 678 W. 18th Street, Merced CA, 95340

#### Frank Quintero: 209.385.6826 (D) 209.564.0582 (M)

### Maria Mendoza: 209.385.6970 (D)

209.617.5982 (M)

### Top 3 Hotels (Number of Rooms)

Courtyard Marriot Town Place Suites Holiday Inn Total number of hotel rooms **1,174** 

#### **Parks**

Mini Parks **15** Neighborhood Parks **14** Community Parks **4** Regional Parks **3** 

### **Education**

Elementary schools (Weaver School District/ Merced City School District ) Middle Schools Private Schools

### High Schools (MUHSD)

Golden Valley El Capitan Merced

### **Colleges and Universities:**



Fresno Pacific University 248 enrolled (Merced Campus)



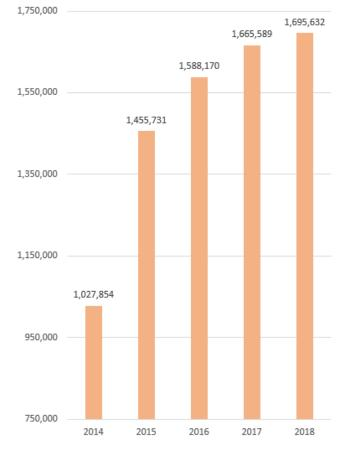
Merced College 11,552 enrolled 493 Full/Part time faculty

rearly Tax (\$000)



UC Merced Undergraduates- 7,881 (92.2%) Graduates- 663 (7.8%) 1,537 Faculty and Staff

### **Transient Occupancy Tax**



Years

### **Merced Market Snapshot**

### **Key Facts**



87,110 Population



Average Household Size



### **Education**



24% High School Graduate



**32%** Some College



**19%** Bachelor's/Grad/Prof Degree

### Income



\$59,697

Average Household Income



\$20,399

Per Capita Income



\$42,410 Median Household Income



"Invest in California's Future"